
NFB Ci WORLDWIDE FLEXIBLE FUND

OCTOBER 2024 Published on 27 November 2024

This document is a Minimum Disclosure Document (MDD) which contains key information about this Portfolio. This MDD will be updated on a monthly basis. This MDD applies to the A class of this Portfolio. Other classes may be available.

Fund Notification: Effective 1 October 2024, Ci's balloting process to amend an investment policy of a portfolio will change. Ci has received approval from the Financial Sector Conduct Authority to amend its Main Deed so that in future the investors who respond to a ballot will decide on the outcome of the ballot and the requirement for a minimum number of investors to respond to a ballot, which is currently investors holding at least 25% in value in a portfolio, will no longer be required. This amendment will improve the efficiency of Ci's balloting process without prejudicing investors.



This Portfolio is suitable for investors with a high-risk profile who are looking for a worldwide flexible solution managed by a single manager.

OBJECTIVE

This Portfolio aims to provide investors with long-term capital growth.

INVESTMENT STRATEGY

This Portfolio aims to achieve total returns in excess of the MSCI All Countries World Index on a rolling 5-year basis. Investments to be included in the portfolio may, apart from assets in liquid form, consist of local and global equity securities, non-equity securities, convertible stock, preference shares and property securities as well as any other securities which are considered consistent with the Portfolio's primary objective and that the Act may allow from time to time. The Portfolio Manager will have the maximum flexibility to vary assets between the various markets, asset classes and countries to reflect the changing economic and market conditions. The Portfolio may also include participatory interests in portfolios of collective investment schemes and may from time to time invest in listed and unlisted financial instruments.

PERFORMANCE (31 OCTOBER 2024) Returns in excess of 1 year have been annualised

In Percentages	PORTFOLIO	12m MIN	12m MAX	BENCHMARK
1 year	21.45	5.93	21.45	25.81
3 years	8.89	-3.76	21.45	11.49
5 years annualised	12.16	-3.76	40.11	15.24
10 years	-	-	-	-
Since inception	9.85	-3.91	40.11	13.84



ABOUT THE PORTFOLIO

NFB Asset Management	won the Morningstar Award for the Smaller Fund Range for 2019		
Best Fund House:	Smaller Fund Range for 2019		
Classification	Worldwide Multi-Asset Flexible		
Base Currency	ZAR		
ISIN	ZAE000187043		
Risk Profile	High		
Benchmark	MSCI All Countries World Index over rolling 5-year period		
Launch Date	1 November 2017		
Initial Fee	0.00%		
Initial Advisory Fee	0.00%		
Annual Management Fee	1.50%		
Annual Advisory Fee	0.00%		
Total Expense Ratio (TER)	1.53%		
Transaction Cost (TC)	0.12%		
Total Investment Charge (TIC)	1.65%		
Calculation Period	1 September 2020 – 30 September 2023		
Income Declaration Dates	30 June and 31 December		
Income Reinvestment / Payout Dates	2 nd working day in January and July		
Distributions	31 December 2023 46.70 cents per unit (cpu). 30 June 2024 36.19 (cpu).		
Transaction Cut-off Time	14:00		
Valuation Time	17:00		
Price Publication Frequency	Daily, Ci Website and National Newspaper		
Portfolio Size	R350m		
Manager	Ci Collective Investments (RF) (Pty) Limited P: PO Box 412249, Craighall, 2024 T: 0861000881 E: clientservices@cicollective.co.za W: www.cicollective.co.za		
Trustee	FirstRand Bank Limited		
Investment Manager	NVest Securities (Pty) Ltd, Member of JSE Ltd as appointed by NFB Asset Management (Pty) Ltd, an authorised Financial Services Provider, FSP no. 25962 Tel: (011) 895 8000 Fax: (011) 784 8831 Website: www.nfbam.co.za		

ASSET ALLOCATION

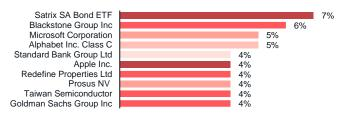
	Local	Global	Total
Cash	1.11%	1.47%	2.59%
Bonds	6.89%	0.00%	6.89%
Property	6.80%	0.00%	6.80%
Equity	32.13%	51.5 <mark>9%</mark>	83.72%
Other	0.00%	0.00%	0.00%
Total	46 .93%	53.07%	100.00%



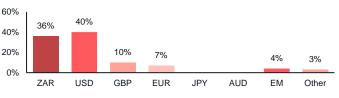
NFB Ci WORLDWIDE FLEXIBLE FUND

OCTOBER 2024 Published on 27 November 2024

TOP 10 HOLDINGS



CURRENCY ALLOCATION



CHARACTERISTICS

This is a multi-asset fully flexible portfolio which means that it may invest in a spectrum of equity, bond, property and money market and tends to have an increased probability of short term volatility and aims to maximise long term capital growth. The Portfolio may have a maximum equity exposure of up to 100% and is fully flexible as to whether to invest offshore or locally. This Portfolio may, at the discretion of the Portfolio Manager, invest up to 100% of the assets outside of South Africa.

ADDITIONAL INFORMATION

- The annual management fee referred to above is a maximum permissible fee and includes amounts payable to NFB Asset Management, Ci Collective Investments and Analytics Consulting. All fees are inclusive of VAT.
- The Portfolio Manager may borrow up to 10% of the market value of the Portfolio to bridge insufficient liquidity.
- Manager shall reserve the right to close the Portfolio to new investors on a date determined by the Manager.
- In order to consolidate and aggregate NFB's activities one NFB portfolio may invest in another NFB portfolio. NFB will not earn additional fees as a result of such investments.
- In certain instances the FSP recommending the Portfolio may be a related party to the Portfolio Manager. In such instances the FSP and/or Portfolio Manager may earn fees in addition to those disclosed
 - here. It is the FSP's responsibility to disclose such fees.
- All data is sourced from NFB Asset Management.



RISK / REWARD PROFILE

HIGH

Typically, the lower the risk the lower the potential return and the higher the risk the higher the potential return. There is no guarantee that returns will be higher in a portfolio with a higher risk profile. The risk profile for this Portfolio is rated as high as it invests between 80% and 100% in equities both locally and globally.

RISKS

Market Risk - Equity markets are volatile and the price of equities fluctuate based on a number of factors such as changes in the economic climate, general movements in interest rates and the political and social environment.

Currency/Foreign Exchange Risk - This risk is associated with investments that are denominated in currencies different from the Portfolio's currency. When these currencies fluctuate against each other the investments face currency gains or losses.

Concentration Risk - This Portfolio pools the assets of many investors and uses the proceeds to buy a portfolio of assets. There are regulations in place that limit the amount that may be invested in securities, asset classes and/or companies, thereby spreading the risk.

Liquidity Risk - This relates to the ability of the Portfolio to trade out of an investment held in the Portfolio at or near to its face value. This may impact on liquidity and, in the case of foreign investments, on the repatriation of funds.

Total Return Swaps Risk - This portfolio may invest in total return swaps. Total return swaps are unlisted instruments issued by a bank to provide the return of a specific index. Therefore, the equity exposure in this portfolio could be derived through the total return swap and not by physically holding the equities in the portfolio. The value of the instrument is directly linked to the performance of the basket of assets per the index and will fluctuate in line with the daily market movements.

Credit Risk - Credit risk arises where an issuer of a non-equity security or a swap is unable to make interest payments or to repay capital. The Fund may be exposed to credit risk on the counterparties in relation to instruments such as cash, bonds and swaps that are not traded on a recognised exchange. The possibility of the insolvency, bankruptcy or default of a counterparty with which the Fund trades such instruments, could result in losses to the Fund.

Inflation Risk - The risk of potential loss in the purchasing power of your investment due to a general increase of consumer prices.

Political Risk - The risk that investment returns could suffer as a result of a country's political changes or instability in the country. Instability could come from changes in the country's government, policy makers or military.

Tax Risk - This risk relates to any change to tax laws or to the interpretation of existing tax laws which has an impact on the manner in which this Portfolio is taxed.

Compliance Risk - This refers to the risk of not complying with the legislation, regulations, prescribed investment limits and internal policies and procedures by the Manager or the Portfolio Manager.



DISCLAIMER

This document is not intended to address the personal circumstances of any Financial Services Provider's (FSP's) client nor is it a risk analysis or examination of any client's financial needs. Collective Investment Schemes in Securities (CIS') are generally medium- to long-term investments. The value of participatory interests may go down as well as up and past performance is not necessarily a guide to future performance. CIS are traded at ruling prices and can engage in borrowing and scrip lending. Different classes of units apply to this portfolio and are subject to different fees and charges. A schedule of fees and charges is available on request from C. I cloes not privide any guarantee either with respect to the capital or the return of the portfolio. Forward prioring is used. Fluctuations or movements in exchange rates may cause the value of underlying intermatints to go up or down. International investments the portfolios may be closed from time to time in order to manage it more efficiently in accordance with its mandate. A fund of funds is aportfolio that investis in portfolios of CI. As an indirect shareholder of CI. As an indirect shareholder, NFB may eam dividends from time to time and participation in any dividends may be linked to the revenue generaled by CI rom the NFB portfolios. Additional information on the portfolio may be obtained, free or charge, directly from CI. CI is a Non-Voting (Ordinary) Member of the association for Savings an indicates the percentage of the value of the portfolio se access relating to the asset underlying intermatication of thuse TER's, Transaction Cost (TO). The above TER's has been annualised and indicates the percentage of the value of the portfolio wither asset underlying the portfolio. The above TER's has been annualised and indicates the percentage of the value of the portfolio wither asset underlying the portfolio. Franactio